Plastic Infrared Emitting Diode

OP266AA SERIES



Features:

- T-1 (3 mm) package style
- Narrow irradiance pattern
- Dome lens
- Higher power output than GaAs at equivalent drive currents
- 850 nm diode



Description:

Each device in the **OP266AA** series is a high intensity gallium aluminum arsenide infrared emitting diode (GaAIAs) that is molded in an IR transmissive clear or amber-tinted epoxy package with a dome lens. Devices feature a narrow source irradiance pattern and a variety of electrical characteristics. The small T-1 package style makes these devices ideal for space -limited applications.

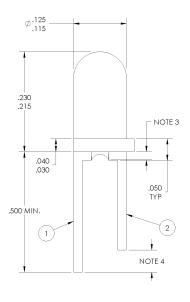
These devices are mechanically and spectrally matched to other OPTEK products as follows:

The OP266AA family conform to the OP506 and OP535 series devices.

Please refer to Application Bulletins 208 and 210 for additional design information and reliability (degradation) data.

Applications:

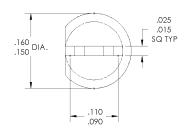
- Space-limited applications
- · Applications requiring coupling efficiency
- Battery-operated or voltage-limited



Ordering Information								
Part LED Peak Number Wavelength		Output Power (mW/cm²) Min / Max	I _F (mA) Typ / Max	Total Beam Angle	Lead Length			
OP266AA		5.5 / NA		18°	MIN 0.100"			
OP266AB	850 nm	7.5 / 12.5	20 / 50					
OP266AC	min nce	11.5 / 16.5	20 / 50					
OP266AD		15.5 / NA						

NOTES:

- 1. Outside discrete shell is polysulfone CLEAR.
- 2. This LED is built with a GaAlAs chip.
- 3. Max allowable epoxy miniscus is 0.030".
- For identification purposes, Cathode lead is .065" ± .035" longer than the anode lead.
- 5. Dimensions are in inches



Pin#	LED		
1	Cathode		
2	Anode		

CONTAINS POLYSULFONE

To avoid stress cracking, we suggest using ND Industries' **Vibra-Tite** for thread-locking. **Vibra-Tite** evaporates fast without causing structural failure in OPTEK'S molded plastics.

General Note

TT Electronics reserves the right to make changes in product specification without notice or liability. All information is subject to TT Electronics' own data and is considered accurate at time of going to print.

OPTEK Technology, Inc. 1645 Wallace Drive, Carrollton, TX 75006lPh: +1 972 323 2200 www.optekinc.com | www.ttelectronics.com

Plastic Infrared Emitting Diode

OP266AA SERIES



Electrical Specifications

Absolute Maximum Ratings (T _A = 25° C unless otherwise noted)				
Storage and Operating Temperature Range	-40° C to +100° C			
Reverse Voltage	2.0 V			
Continuous Forward Current	50 mA			
Peak Forward Current (1 μs pulse width, 300 pps)	3.0 A			
Lead Soldering Temperature [1/16 inch (1.6 mm) from case for 5 seconds with soldering iron]	260° C ⁽¹⁾			
Power Dissipation	100 mW ⁽²⁾			

Notes:

- 1. RMA flux is recommended. Duration can be extended to 10 second maximum when flow soldering. A maximum of 20 grams force may be applied to the leads when soldering.
- 2. Derate linearly at 1.33 mW/° C above 25° C.
- 3. E_{E(APT)} is a measurement of the average apertured radiant incidence upon a sensing area 0.081" (2.06 mm) in diameter, perpendicular to and centered on the mechanical axis of the lens and 0.590" (14.99 mm) from the measurement surface. E_{E(APT)} is not necessarily uniform within the measured area.

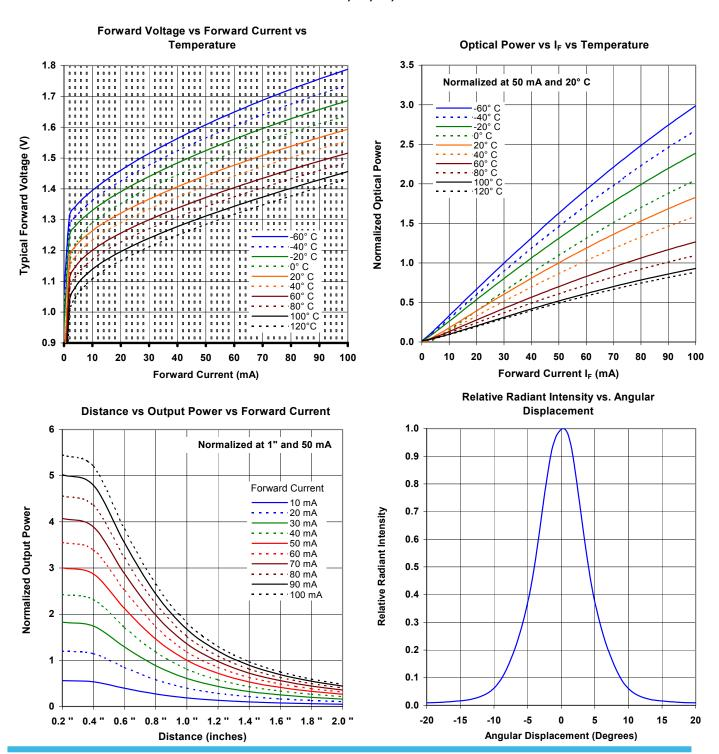
Electrical Characteristics (T _A = 25° C unless otherwise noted)									
SYMBOL	PARAMETER	MIN	TYP	MAX	UNITS	TEST CONDITIONS			
Input Diode									
E _{E (APT)}	Apertured Radiant Incidence OP266AA OP266AB OP266AC OP266AD	5.50 7.50 11.50 15.50	- - -	- 12.5 16.5 -	mW/cm²	I_{F} = 20 mA Aperture = 0.081" diameter Distance = 0.590" from seating surface to aperture surface			
V _F	Forward Voltage	-	-	1.80	V	I _F = 20 mA			
I _R	Reverse Current	-	10	-	μΑ	V _R = 10 V			
λ_{P}	Wavelength at Peak Emission	-	850	-	nm	I _F = 10 mA			
$\Delta \lambda_P / \Delta T$	Spectral Shift with Temperature		±0.18	-	nm/°C	I _F = Constant			
θ_{HP}	Emission Angle at Half Power Points	-	18	-	Degree	I _F = 20 mA			
t _r	Output Rise Time	-	10	-	ns	I _{F(PK)} =100 mA, PW=10 μs, D.C.=10.0%			
t _f	Output Fall Time	-	10	-	ns				

Plastic Infrared Emitting Diode

OP266AA SERIES



Performance OP266AA, AB, AC, AD



General Note TT Electronics reserves the right to make changes in product specification without notice or liability. All information is subject to TT Electronics' own data and is

considered accurate at time of going to print.

© TT electronics plc

OPTEK Technology, Inc. 1645 Wallace Drive, Carrollton, TX 75006lPh: +1 972 323 2200 www.optekinc.com | www.ttelectronics.com