# Hi-Reliability GaAlAs Infrared Emitting Diode



OP223, OP224 (TX, TXV), OP224 (S)

#### **Features:**

- Processed to OPTEK's military screening program, patterned after MIL-PRF-19500
- Miniature hermetically sealed "pill" package
- Twice the power output of GaAs at same drive current
- "S" level screening available
- Mechanically and spectrally matched to OP600 phototransistors



#### **Description:**

Each **OP223 (TX, TXV)** and **OP224 (S, TX, TXV)** device is an 890 nm high reliability gallium aluminum arsenide infrared emitting diode that is mounted in a miniature hermetically sealed "pill" type package which can be directly mounted to PCBoards. The gallium aluminum arsenide feature provides twice the radiated output of gallium arsenide at the same forward current.

After electrical testing by manufacturing, devices are processed to OPTEK's 100 percent screening program, which is patterned after MIL-PRF-19500. With a wavelength centered at 890 nm, the OP223 (TX, TXV) and OP224 (S, TX, TXV).

TX and TXV devices are processed to OPTEK's military screening program patterned after MIL-PRF-19500. S devices are processed to OPTEK's military screening program patterned after MIL-STD-883.

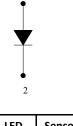
Please refer to Application Bulletins 208 and 210 for additional design information and reliability (degradation) data.

Contact your local representative or OPTEK for more information.

#### **Applications:**

- Non-contact reflective object sensor
- Assembly line automation
- Machine automation
- Machine safety
- End of travel sensor
- Door sensor

Part Number	LED Peak Wavelength	Output Power Minimum	Total Beam Angle	Lead Length
OP223TX		1.00 mW/cm <sup>2</sup>	24°	N/A
OP223TXV		1.00 11100/C111		
OP224S	890 nm			
OP224TX		1.50 mW/cm <sup>2</sup>		
OP224TXV				



Pin #	LED	Sensor	
1	Anode	Collector	
2	Cathode	Emitter	

	□ 1.02+0.13 APERTURE Ø.040±.005
[1.65±0.10] .065±.004  [1.52±0.05] Ø.060±.002  [0.25] 0.13	(2.24±0.10) (2.24±0.10) (2.24±0.10) (2.24±0.10)
[2.16±0.10] .005	—2  MENSIONS ARE IN: [MILLIMETE] INCHES

General Note

**◯** OPTEK

# Hi-Reliability GaAlAs Infrared Emitting Diode



OP223, OP224 (TX, TXV), OP224 (S)

### **Electrical Specifications**

#### Absolute Maximum Ratings (T<sub>A</sub> = 25° C unless otherwise noted)

Storage Temperature Range	-65° C to +150° C
Operating Temperature Range	-55° C to +125° C
Lead Soldering Temperature [1/16 inch (1.6 mm) from case for 5 seconds with soldering iron] <sup>(1)</sup>	260° C
Reverse Voltage	2.0 V
Continuous Forward Current	100 mA
Power Dissipation <sup>(2)</sup>	100 mW

#### Notes:

- 1. No clean or low solids. RMA flux is recommended. Duration can be extended to 10 seconds maximum when flow soldering.
- 2. Derate linearly 1.00 mW/° C above 25° C.

#### **Electrical Characteristics** (T<sub>A</sub> = 25° C unless otherwise noted)

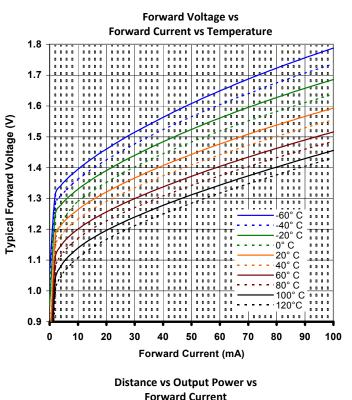
SYMBOL	PARAMETER	MIN	TYP	MAX	UNITS	TEST CONDITIONS
Input Diode						
E <sub>E (APT)</sub>	Radiant Power Output OP223 (TX, TXV) OP224 (S, TX, TXV)	1.00 1.50		-	mW	I <sub>F</sub> = 50 mA I <sub>F</sub> = 50 mA
V <sub>F</sub>	Forward Voltage	0.80	-	1.80	V	I <sub>F</sub> = 50 mA
I <sub>R</sub>	Reverse Current	ı	ı	100	μΑ	V <sub>R</sub> = 2.0 V
$\lambda_{P}$	Wavelength at Peak Emission	ı	890	-	nm	I <sub>F</sub> = 50 mA
В	Spectral Bandwidth between Half Power Points	ı	80	-	nm	I <sub>F</sub> = 50 mA
$\Delta\lambda_{P}/\Delta T$	Spectral Shift with Temperature	1	0.18	-	nm/°C	I <sub>F</sub> = Constant
$\theta_{HP}$	Emission Angle at Half Power Points	-	18	-	Degree	I <sub>F</sub> = 50 mA

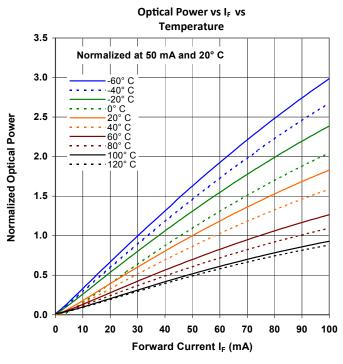
## Hi-Reliability GaAlAs Infrared Emitting Diode



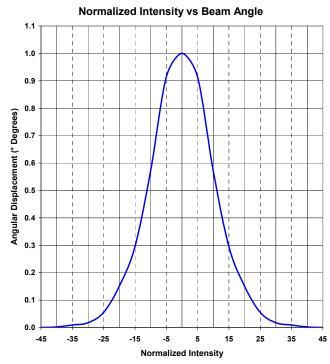
OP223, OP224 (TX, TXV), OP224 (S)

#### OP223 (TX, TXV), OP224 (S, TX, TXV)





## **Forward Current** 6 Normalized at 1" and 50 mA Forward Current 10 mA Normalized Output Power 30 mA 40 mA 50 mA 60 mA 70 mA 3 - - 80 mA 90 mA - 100 mA 0.2 " 0.4 " 0.6 " 0.8 " 1.0 " 1.2 " 1.4 " 1.6 " 1.8 " 2.0 " Distance (inches)



**General Note** 

TT Electronics reserves the right to make changes in product specification without notice or liability. All information is subject to TT Electronics' own data and is considered accurate at time of going to print.

(C), OPTEK